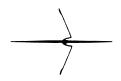


Place	Bow		Organization		Net Time	%	Delta	Raw	Handica	p Penalty	Start	Finish
1st	2	Cascadilla (M. Var	n Der Heide)		19:12.00			19:39.00	00:27.00)	00:48:10.00	01:07:49.00
2nd	3	Cascadilla (J. Taux	zel)		19:19.70	0.7%	00:07.70	19:24.00	00:04.30)	00:48:39.00	01:08:03.00
3rd	6	Syracuse Chargers	(E. Schoonmaker)	19:49.00	3.2%	00:29.30	19:49.00			00:50:04.00	01:09:53.00
4th	7	West Lake Sculling	(C. Buckhout)		20:07.10	4.8%	00:18.10	21:48.00	01:40.90)	00:50:34.00	01:12:22.00
5th	4	Unaffiliated (USA)	(F. Chernoff)		22:40.30	18.1%	02:33.20	24:59.00	02:18.70)	00:48:56.00	01:13:55.00
6th	5	Unaffiliated (USA)	(S. Laffer)		24:50.00	29.3%	02:09.70	24:53.00	00:03.00)	00:49:29.00	01:14:22.00
	1	Unaffiliated (USA)	(J. Bernfield)		Scratch							
370 L	0	3920	41	40 	4360 	ı	4580)	480	00		
1								19:1	12.00	Cascadil	la Boat Club	, Ltd.
2								19:19.	70 +	Cascadil	la Boat Club	, Ltd.
3							19:49.0	00 +		Syracuse	e Chargers F	Rowing Club
4						20:0	7.10 +			West Lak	ke Sculling C	Club
5	22:40.30									Unaffiliat	ed (USA)	
6 +	24:	50.00								Unaffiliat	ed (USA)	



Race 02: 09:15 AM Womens Masters 1x Final



Place	Bow	Org	janization		Net Time	%	Delta	Raw	Handicap	Penalty	Start	Finish
1st	8	Grateful Oars Rowing Cl	ub (N. Stock)		23:17.00			23:17.00			00:50:56.00	01:14:13.00
2nd	9	Cazenovia (K. Rushwort	h)		25:37.90	10.1%	02:20.90	27:20.00	01:42.10		00:51:14.00	01:18:34.00
4350)	4440	453	30	4620		47	10	48	00		
						I			1	J		
1								23	8:17.00	Grate	ful Oars Ro	wing Club
2 +		:37.90				Cazer	novia Rowin	g Club, Inc.				





Race 03: 09:30 AM Mens Junior 8+ Final

Place	Bow	Org	ganization	Net Time	%	Delta	Raw	Handica	ap Penalty	Start	Finish
1st	12	Cascadilla A (A. Taylor)		17:55.00			17:55.00			01:01:08.00	01:19:03.00
2nd	10	Syracuse Chargers A (N	N. Perkins)	18:13.00	1.7%	00:18.00	18:13.00			00:59:19.00	01:17:32.00
3rd	11	Cascadilla B (A. Messin	g)	18:40.00	4.2%	00:27.00	18:40.00			01:00:20.00	01:19:00.00
4th	13	Cascadilla C (G. Tripp-E	Basgall)	21:09.00	18.0%	02:29.00	21:09.00			01:01:48.00	01:22:57.00
4050 L 1		4200 	4350 l	4500 		4650 	17:55.0	4800		Boat Club, L	_td. A
2						18:13.0	0 444	;	Syracuse C	Chargers Ro	wing Club A
3				18:40.00					Cascadilla	Boat Club, L	₋td. B
4	21:	09.00							Cascadilla	Boat Club, L	₋td. C



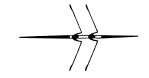


Race 04: 09:40 AM Womens Junior 8+ Final

Place	Bow		Orga	anization		Ne	t Time	%	Delta	Raw	Handi	cap Penalty	Start	Finish
1st	15	Syracuse Cha	rgers A (D.	Moffat)		18	:41.00			18:41.00			01:04:30.00	01:23:11.00
2nd	16	Cascadilla A	(C. D'Aprix)			19	:14.00	2.9%	00:33.00	19:14.00			01:05:12.00	01:24:26.00
3rd	14	Cascadilla B	(L. Chung)			19	:39.00	5.2%	00:25.00	19:39.00			01:03:42.00	01:23:21.00
4th	17	Syracuse Cha	rgers B (A.	Francis)		20	:25.00	9.3%	00:46.00	20:25.00			01:05:48.00	01:26:13.00
5th	18	Cascadilla C				20	:38.00	10.4%	00:13.00	20:38.00			01:06:23.00	01:27:01.00
6th	19	SGS				21	:35.00	15.5%	00:57.00	21:35.00			01:07:23.00	01:28:58.00
410							ı	480	00					
1										18:41.0	00	Syracuse C	Chargers Ro	wing Club A
2								19:14.0	00			Cascadilla	Boat Club, L	₋td. A
3						19:39.0	00					Cascadilla	Boat Club, L	₋td. B
4	20:25.00											Syracuse C	Chargers Ro	wing Club B
5	20:38.00											Cascadilla	Boat Club, L	₋td. C
6		21:35.00										SGS Rowin	ng Associati	on



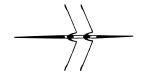




Place	Bow	Or	ganization	Net Time	%	Delta	Raw	Handicap	Penalty	Start	Finish
1st	21	Cascadilla (H. Ellis)		18:26.00			18:26.00			01:10:37.00	01:29:03.00
2nd	20	Baldwinsville/Syracuse (Goodale)	Chargers [Composite] (C.	24:34.30	33.3%	06:08.30	24:36.00	00:01.70		02:29:52.00	02:54:28.00
355	0	3800	4050	4300	0	2	1550		4800		
L						1		1			
1								18:26.00	Ca	scadilla Boa	at Club, Ltd.
2	#	24:34.30							Bal	dwinsville H	ligh School







Place	Bow	Org	anization	Net Time	%	Delta	Raw	Handicap Penalty	Start	Finish
1st	23	West Lake (L. Moriarty)		21:29.90			22:01.00	00:31.10	01:23:02.00	01:45:03.00
2nd	22	Syracuse Chargers B (M	I. Julian)	24:13.30	12.7%	02:43.40	26:26.00	02:12.70	01:22:39.00	01:49:05.00
3rd	24	Syracuse Chargers A (G	. Dancks)	24:46.00	15.2%	00:32.70	24:46.00		01:23:29.00	01:48:15.00
4150 L	0	4280 .	4410 . l	4540 .	I	4670 	ı	4800 J		
1							21:29	.90 # West Lake	Rowing Clu	b
2		:13.30 #						Syracuse (Chargers Ro	wing Club B
3 +	÷ 24	:46.00						_	Chargers Ro	wing Club A



Race 07: 10:20 AM Mens Masters 8+ Final



Place	Bow		Organizatio	n		Net Time	%	Delta	Raw	Handicap P	enalty	Start	Finish
1st	26	Syracuse Chargers (F. Sarmast)			17:45.00			17:45.00			01:40:29.00	01:58:14.00
2nd	25	Genesee (T. Doeblin)			19:12.00	8.2%	01:27.00	19:12.00			01:39:48.00	01:59:00.00
440 L	0	4480	I	4560 	ı	4640 	ı	4720 	ı	4800			
1									17:45.0	00 - Syı	racuse	Chargers F	Rowing Club
2	19:12.00									nesee	Rowing Clu	ıb	

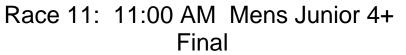


Race 08: 10:30 AM Womens Masters 8+ Final



Place	Bow	Org	anization		Net Time	%	Delta	Raw	Handicap	Penalty	Start	Finish
1st	28	Genesee (L. Greene)			19:42.00			19:42.00			01:44:34.00	02:04:16.00
2nd	27	Syracuse Chargers (L. C)'Hern)		20:42.60	5.1%	01:00.60	21:08.00	00:25.40		01:44:02.00	02:05:10.00
450 I	0	4560	46	620 I ,	4680 I	1	4740 I	1	4800 I			
1								19:42.00	-delete	Genesee	Rowing Clu	ıb
2	20:42.60 Thirt									Syracuse	Chargers F	Rowing Club







Place	Bow	C	Organization		Net Time	%	Delta	Raw	Handicap Penalt	y Start	Finish
1st	29	Syracuse Chargers A	(E. Carr)		18:23.00			18:23.00		02:20:26.00	02:38:49.00
2nd	32	Syracuse Chargers B	(N. Perkins)		19:23.00	5.4%	01:00.00	19:23.00		02:21:52.00	02:41:15.00
3rd	31	SGS			19:55.00	8.3%	00:32.00	19:55.00		02:21:28.00	02:41:23.00
4th	30	Cascadilla (R. Perry)			20:47.00	13.1%	00:52.00	20:47.00		02:21:00.00	02:41:47.00
4200 L 1	0	4320 l	444	10	4560 		4680 	18:23.0	4800 00 — Syracuse	: Chargers Ro	wing Club A
2				19:23.00	44				Syracuse	Chargers Ro	wing Club B
3		1	9:55.00						SGS Rov	ving Associati	on
4	-tqt	20:47.00							Cascadill	a Boat Club, I	_td.







Place	Bow	Org	anization	Ne	t Time	%	Delta	Raw	Handi	cap Penalty	Start	Finish
1st	34	Syracuse Chargers A (M	1. Starczewski)	20	:11.00			20:11.00			02:24:45.00	02:44:56.00
2nd	35	Syracuse Chargers B (C	. Hart)	21	:12.00	5.0%	01:01.00	21:12.00			02:25:15.00	02:46:27.00
3rd	37	SGS A		21	:59.00	8.9%	00:47.00	21:59.00			02:26:18.00	02:48:17.00
4th	36	SGS B		24	:17.00	20.3%	02:18.00	24:17.00			02:25:46.00	02:50:03.00
5th	33	Cascadilla (S. Izzo)		25	:12.00	24.9%	00:55.00	25:12.00			02:24:14.00	02:49:26.00
3800 L 1	0	4000	4200		00		4600 	20:11.	480 00 -		Chargers Ro	wing Club A
2					21	:12.00	-1/1 -			Syracuse C	Chargers Ro	wing Club B
3				21:59.00	(1					SGS Rowin	ng Associatio	on A
4		24:17.00								SGS Rowin	ng Associatio	on B
5		25:12.00								Cascadilla	Boat Club, L	₋td.







Place	Bow	Org	janization		Net Time	%	Delta	Raw	Handicap	Penalty	Start	Finish
1st	38	Syracuse Chargers A (L	. O'Hern)		21:35.40			22:23.00	00:47.60		02:48:17.00	03:10:40.00
2nd	39	Genesee (T. Sukiennick	i)		23:08.00	7.1%	01:32.60	23:08.00			02:48:51.00	03:11:59.00
3rd	40	Syracuse Chargers C (J	. O'Leary)		24:06.30	11.6%	00:58.30	25:35.00	01:28.70		02:49:25.00	03:15:00.00
425(L	0	4360 .	447	70	4580 		4690 	L	4800			
1								21:35.4	10 - Sy	racuse C	Chargers Ro	wing Club A
2		23:08.00							Ge	enesee R	Rowing Club	
3		24:06.30								racuse C	Chargers Ro	wing Club C



Race 15: 11:40 AM Mens Recreational 8+ Final



Place	Bow	Organ	ization		Net Tin	ne '	%	Delta	Raw	Handicap	Penalty	Start	Finish
1st	41	Cascadilla A (A. servetto)			20:12.0	00			20:12.00			02:57:07.00	03:17:19.00
2nd	42	Cascadilla B (G. Falk)			21:12.0)0 5.	.0%	01:00.00	21:12.00			02:57:51.00	03:19:03.00
4550	0	4600 . I	46 I	50	47(00		47	′50 I	48	00		
1									20:12.0	O Little	Casca	adilla Boat (Club, Ltd. A
_	- Little 21:12.00									Casca	adilla Boat (Club, Ltd. B	

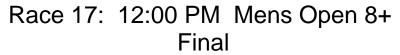






Place	Bow	Organization			Net Tin	ne %	Delta	Raw	Handicap	Penalty	Start	Finish		
1st	44	Cascadilla A (J	J. Barrett)			22:46.2	20		22:46.20			02:59:46.00	03:22:32.20	
2nd	46	Genesee (L. B	rassie)			23:01.0	0 1.1%	00:14.80	23:01.00			03:01:30.00	03:24:31.00	
3rd	45	Cascadilla B (E	E. Glahn)			23:12.0	1.9%	00:11.00	23:12.00			03:00:21.00	03:23:33.00	
4th	43	Naiades Oncolo	ogy (N. Hart	er)		24:33.0	7.8%	01:21.00	24:33.00			02:59:13.00	03:23:46.00	
4400 L)	44	80 	45	560 I	464	10	47	'20 I	48	300 J			
1									22:4	6.20	Casc	Cascadilla Boat Club, Ltd. A		
2								23:01.0	$00^{-\frac{1}{4}\frac{1}{4}\frac{1}{4}\frac{1}{4}}$		Gene	Genesee Rowing Club		
3						23:12.00 - Helifit						Cascadilla Boat Club, Ltd. B		
4		24:33	3.00									Naiades Oncology Rowing		







Place	Bow		Organization	Net Time	%	Delta	Raw	Handicap P	enalty	Start	Finish
1st	47	Cascadilla (H. Ellis)		17:18.00			17:18.00			03:17:57.00	03:35:15.00
2nd	48	Le Moyne		23:31.00	35.9%	06:13.00	23:31.00			03:18:26.00	03:41:57.00
350 L	0	3760 ı l	4020) 428	0		1540 	48	300 J		
1	1 17:18.00 Cascadilla Boat Club, Ltd.										
2	- 23	3:31.00							Le	Moyne Coll	ege



Race 18: 12:10 PM Womens Open 8+ Final



Place	Bow	Organization		Net Time	%	Delta	Raw	Handicap	Penalty	Start	Finish	
1st	49	Cascadilla (C. Karastury)			19:51.00			19:51.00			03:30:57.00	03:50:48.00
2nd	50	Le Moyne			24:45.00	24.7%	04:54.00	24:45.00			03:31:42.00	03:56:27.00
380 L	0	4000	420 	00	440 . l	0	4	1600 	1	4800 		
1	1 19:51.00 — Cascadilla Boat Club, Ltd.											
2	-1666	24:45.00								Le	Moyne Coll	ege



Race 19: 12:20 PM Mixed Masters 8+ Final



Place	Bow	v Organization			Net Time	%	Delta	Raw	Handicap	Penalty	Start	Finish
1st	52	Syracuse Chargers (J. Bernfield)			18:46.80			19:16.00	00:29.20		03:48:20.00	04:07:36.00
2nd	51	Genesee (T. Doeblin)			19:45.00	5.2%	00:58.20	19:45.00			03:47:32.00	04:07:17.00
450 L	0	4560 ı l	462	0	4680 	1	4740 	ı	4800			
1	1 18:46.80 Syracuse Chargers Rowing Club											Rowing Club
2 19:45.00 - 19:45										Genesee	Rowing Clu	ıb



Race 20: 12:30 PM Mixed Recreational 8+ Final



Place	Bow	Orga	anization	Net Time	%	Delta	Raw	Handicap Penalty	Start	Finish
1st	54	Syracuse Chargers B (J.	27:11.00			27:11.00		03:37:07.00	04:04:18.00	
2nd	53	Syracuse Chargers A (M. Owen)			3.1%	00:50.00	28:01.00		03:36:02.00	04:04:03.00
4600 L)	4640	4680 . l	4720 l	ı	4760 I	ı	4800 J		
1	1 27:11.00 Syracuse Chargers Rowing Club I									
2		28:01.00						Syracuse (Chargers Ro	wing Club A



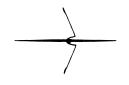


Race 21: 12:40 PM Mixed Junior 8+ Final

Place	Bow	ow Organization			Net 7	Гime	%	Delta	Raw	Handica	p Penalty	Start	Finish	
1st	57	Syracuse Char	rgers A			18:5	9.00			18:59.00			04:07:03.00	04:26:02.00
2nd	55	Cascadilla D				19:0	6.00	0.6%	00:07.00	19:06.00			04:06:01.00	04:25:07.00
3rd	56	Cascadilla C				19:1	0.00	1.0%	00:04.00	19:10.00			04:06:37.00	04:25:47.00
4th	58	Cascadilla B				19:1		1.0%		19:10.00			04:07:42.00	04:26:52.00
5th	59	Syracuse Chargers B				19:2	7.00	2.5%	00:17.00	19:27.00			04:08:17.00	04:27:44.00
6th	60						9.00	2.6%	00:02.00	19:29.00			04:08:51.00	04:28:20.00
7th	62 SGS					20:3		8.0%	01:01.00	20:30.00			04:10:24.00	04:30:54.00
8th	61	Cascadilla A				21:1		11.9%	00:45.00	21:15.00			04:09:45.00	04:31:00.00
9th	63	Cascadilla F				21:5	3.00	15.3%	00:38.00	21:53.00			04:11:01.00	04:32:54.00
410	4100 4240 4380			4520	0		4660		4800					
1				1	.			1			1			
1										18:59.0	0 5	Syracuse (Chargers Ro	wing Club A
2								19:06.00				Cascadilla Boat Club, Ltd. D		
3									19.	10.00		Cascadilla Boat Club, Ltd. C		
4									19::	10.00		Cascadilla	Boat Club, I	₋td. B
5								19.2	27.00			Syracuse (Chargers Ro	wing Club B
6								19:29	9.00			Cascadilla	Boat Club, I	₋td. E
7	7 20:30.00											SGS Rowing Association		
8	21:15.00							Cascadilla Boat Club, Ltd. A						
9		21:53.00)									Cascadilla	Boat Club, I	₋td. F



Race 22: 12:50 PM Mens Open Kayak Final



Place	Bow	Organizatio	Net Time	%	Delta	Raw	Handicap Pe	enalty Start	Finish		
1st	64	Unaffiliated (USA) (G. Schiefer)	22:39.00			22:39.00		04:21:21.00	04:44:00.00		
475	0	4760 		4	780 		479 I	0	4800 		
1							22:39.0	00		ated (USA)	